
## Troubleshooting Common Problems with K9 Search and Rescue Teams



K9 Search and Rescue Troubleshooting: Practical Solutions to Common Search-Dog Training Problems (K9 Professional Training Series) by David Vincent

Language : English File size : 12598 KB Text-to-Speech : Enabled Screen Reader : Supported Enhanced typesetting: Enabled Word Wise : Enabled Print length : 120 pages : Enabled Lending

X-Ray for textbooks : Enabled



K9 search and rescue teams are invaluable assets in the field, but even the best teams can encounter problems from time to time. Here are some of the most common problems that K9 search and rescue teams face, along with tips on how to troubleshoot them.

#### **Problem: The dog is not responding to commands**

This is one of the most common problems that K9 search and rescue teams face. There are a number of reasons why a dog may not be responding to commands, including:

The dog is not trained properly

- The dog is distracted by something else
- The dog is tired or hungry
- The dog is sick or injured

If you are having problems with your dog not responding to commands, it is important to first rule out any medical problems. Once you have ruled out medical problems, you can start to troubleshoot the other possible causes.

#### **Troubleshooting tips:**

- Make sure that your dog is trained properly. This means that your dog should be able to follow basic obedience commands, such as sit, stay, come, and heel.
- If your dog is distracted by something else, try to remove the distraction or move to a different location.
- If your dog is tired or hungry, give the dog a break to rest or eat.

#### Problem: The dog is not searching effectively

Another common problem that K9 search and rescue teams face is that the dog is not searching effectively. This could be due to a number of factors, including:

- The dog is not trained properly
- The dog is not used to searching in the environment
- The dog is not motivated to search

If you are having problems with your dog not searching effectively, it is important to first rule out any training problems. Once you have ruled out training problems, you can start to troubleshoot the other possible causes.

#### **Troubleshooting tips:**

- Make sure that your dog is trained properly. This means that your dog should be able to follow basic obedience commands, such as sit, stay, come, and heel. Your dog should also be able to search for and find specific objects.
- If your dog is not used to searching in the environment, start by training your dog in a familiar environment. Gradually increase the difficulty of the environment as your dog becomes more confident.
- If your dog is not motivated to search, try using a high-value reward to motivate your dog. You can also try playing games with your dog to make searching more fun.

#### Problem: The dog is getting injured

One of the biggest concerns for K9 search and rescue teams is that the dog will get injured. There are a number of ways that a dog can get injured, including:

- Falling
- Getting cut or scratched
- Being bitten or attacked by an animal


If your dog is injured, it is important to seek veterinary attention immediately. In the meantime, you can try to stop the bleeding and keep

your dog comfortable.

#### **Troubleshooting tips:**

- To prevent your dog from falling, be sure to keep your dog on a leash when you are not training or searching.
- To prevent your dog from getting cut or scratched, make sure that your dog is wearing a protective vest.
- To prevent your dog from being bitten or attacked by an animal, be aware of your surroundings and be careful when approaching animals.


K9 search and rescue teams are an invaluable asset in the field, but even the best teams can encounter problems from time to time. By troubleshooting common problems, you can help to ensure that your K9 search and rescue team is always ready to respond.



K9 Search and Rescue Troubleshooting: Practical Solutions to Common Search-Dog Training Problems (K9 Professional Training Series) by David Vincent


: English Language File size : 12598 KB Text-to-Speech : Enabled Screen Reader : Supported Enhanced typesetting: Enabled Word Wise : Enabled Print length : 120 pages : Enabled Lending X-Ray for textbooks : Enabled





# Understanding How to Build Guitar Chords and Arpeggios: A Comprehensive Guide for Guitarists

Mastering guitar chords and arpeggios is a fundamental aspect of guitar playing that opens up a world of musical possibilities. These techniques provide the backbone for...



### Closing the Shocking Education Gap for American Children: A Comprehensive Guide to Addressing Educational Inequalities and Ensuring Equitable Outcomes for All Students

Education is the foundation upon which a successful and just society is built. It empowers individuals with the knowledge, skills, and critical thinking...