5f Portraits: Learn About Realism Start Here



5F: Portraits: Learn about realism. (Start here)

by Graeme Smith	
****	4.7 out of 5
Language	: English
File size	: 191 KB
Text-to-Speech	: Enabled
Enhanced typesetting : Enabled	
Word Wise	: Enabled
Print length	: 132 pages
Screen Reader	: Supported



5f Portraits is a leading provider of high-quality portrait photography. We specialize in capturing the beauty and personality of our subjects, and we use a variety of techniques to create realistic and expressive images.

In this article, we'll provide an overview of realism in portrait photography and discuss some of the techniques that we use to achieve this effect.

What is Realism in Portrait Photography?

Realism in portrait photography is the attempt to create an image that is as true to life as possible. This means capturing the subject's likeness, personality, and emotions in a way that is both accurate and flattering.

There are a number of techniques that can be used to achieve realism in portrait photography, including:

- Using natural light
- Choosing the right lens
- Posing the subject correctly
- Editing the image carefully

Using Natural Light

Natural light is the best way to create realistic portraits. It's soft and flattering, and it can help to bring out the subject's natural beauty. When shooting portraits outdoors, try to find a location with plenty of natural light. Avoid shooting in direct sunlight, as this can create harsh shadows and make your subject squint.

Choosing the Right Lens

The lens you use can also have a big impact on the realism of your portraits. A wide-angle lens will create a more exaggerated look, while a telephoto lens will compress the features and create a more natural look. For most portraits, a lens with a focal length between 50mm and 100mm is a good choice.

Posing the Subject Correctly

The way you pose your subject can also affect the realism of your portraits. Try to avoid stiff, unnatural poses. Instead, encourage your subject to relax and be themselves. You can also use props to help your subject feel more comfortable and to add interest to the image.


Editing the Image Carefully

Once you've taken your portrait, you can use editing software to make some minor adjustments to the image. This could include cropping the image, adjusting the exposure or contrast, or removing any blemishes. Be careful not to over-edit your images, as this can make them look fake and unnatural.

Examples of Realistic Portraits

Here are a few examples of realistic portraits that we've created at 5f Portraits:





Portrait of a businessman in a suit. The image is captured in a studio setting, and the subject is posed in a professional and confident manner. The lighting is controlled to create a natural and flattering look. The editing is minimal, and the result is a realistic and professional portrait.



Realism in portrait photography is all about capturing the beauty and personality of your subjects in a way that is both accurate and flattering. By using the techniques discussed in this article, you can create realistic portraits that will be cherished by your clients for years to come.


If you're interested in learning more about realism in portrait photography, we encourage you to visit our website or contact us for a consultation. We'd be happy to answer any questions you have and help you create beautiful, realistic portraits that you'll love.

> **5F: Portraits: Learn about realism. (Start here)** by Graeme Smith




****	4.7 out of 5
Language	: English
File size	: 191 KB
Text-to-Speech	: Enabled
Enhanced typese	etting: Enabled
Word Wise	: Enabled
Print length	: 132 pages
Screen Reader	: Supported

DOWNLOAD E-BOOK



Understanding How to Build Guitar Chords and Arpeggios: A Comprehensive Guide for Guitarists

Mastering guitar chords and arpeggios is a fundamental aspect of guitar playing that opens up a world of musical possibilities. These techniques provide the backbone for...



Closing the Shocking Education Gap for American Children: A Comprehensive Guide to Addressing Educational Inequalities and Ensuring Equitable Outcomes for All Students

Education is the foundation upon which a successful and just society is built. It empowers individuals with the knowledge, skills, and critical thinking...